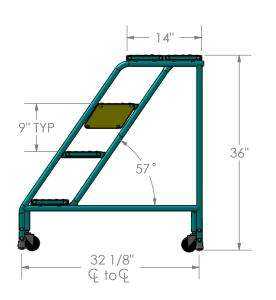

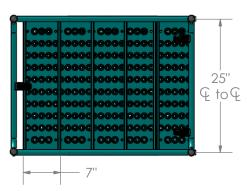
| REVISIONS | | | | |
|-----------|------|-------------|------|----------|
| ZONE | REV. | DESCRIPTION | DATE | APPROVED |
| | | | | |
| | | | | |









PROPRIETARY AND CONFIDENTIAL

THE INFORMATION CONTAINED IN THIS DRAWING IS THE SOLE PROPERTY OF Unitran Manufacturers Ltd. ANY REPRODUCTION IN PART OR AS A WHOLE WITHOUT THE WRITTEN PERMISSION OF Unitran Manufacturers Ltd.
IS PROHIBITED.

DIMENSIONS ARE IN INCHES TOLERANCES: FRACTIONAL± 1/16" ANGULAR:± 1° UNLESS OTHERWISE STATED 16ga x1"∅ framework

14ga treads

DATE DRAWN Dean S. 2/1/7 COMMENTS: DO NOT SCALE DRAWING

NAME

Unitran Manufacturers

L04

REV. DWG. NO. 890/L04 U-0457 SCALE: SHEET 1 OF 1 WEIGHT: